

# Endsuction Pumps LS, LC, LCP



# Design LS Technical Data



Capacity up to
 Head up to
 4600m³/h (20.250 USgpm)
 (560 feet)

O Speed up to 1750 rpm

#### Sizes:

- O DN 125 up to DN 600 (5" up to 24") discharge,
- Size DN 32 up to DN 150 (1 1/4" up to 6"), refer to design LSN

#### Temperature:

o max. 180°C (350°F)

#### Casing pressure:

up to 16bar (174/230 psig)
 For higher casing pressures refer to design LC/LCP



#### Handled liquids:

- Clean or slightly contaminated liquids (without bigger solids)
- Cold and hot water
- O Condensate and deiomized water
- o Oil brine and acid
- O Paper stock suspensions up to 1,2%

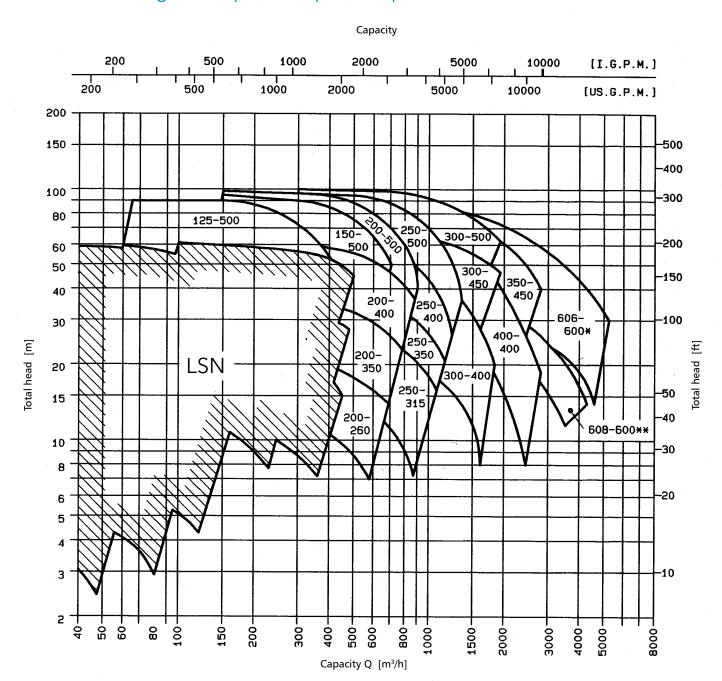
#### Applications:

- o General industry
- o Chemical industry
- O Steel mills and mining
- Sugar industry
- O Pulp and paper mills

#### Materials:

Code	Impeller	Casing, Casing cover	Wear rings	Bearing frame	Shaft	Shaft sleeve
NL	Cast iron 0.6025					
SL	Bronze CC480 K	Ductile iron 0.7040				
VL	Stainless steel 1.4408		Cast iron			Stainless steel
NF	Cast iron 0.6025		0.6025	Cast iron	Stainless	1.4021
SF	Bronze CC480 K	Carbon steel 1.0619		0.6025	steel 1.4021	
VF	Stainless steel 1.4408					
VV	Stainless steel 1.4408	Stainless steel 1.4408	Duplex 1.4462/			Duplex
WW	Duplex 1.4517	Duplex 1.4517	1.44627			1.4462

#### Performance Range 1450rpm, 950rpm, 750rpm



Design LSN refer to separate brochure

### Design Variations

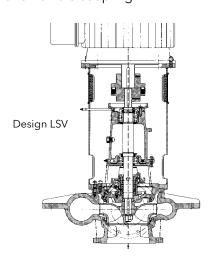
#### Design LS:

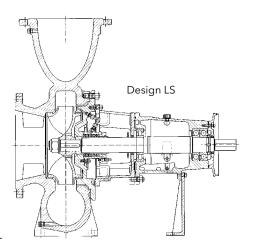
Horizontal single stage endsuction pump with closed impeller and oil lubricated bearing frame. Process design, back pull out for easy maintenance. Disassembly of impeller and bearing frame without dismantling of pump casing and motor possible (spacer type coupling required). Suction branch axial, discharge radial upwards (optional horizontal possible).

Drive by electric motor and flexible coupling arranged on common base plate.



Vertical design with short shaft for dry installation. Bearing frame with grease lubricated antifriction bearings. Motoradapter welded design, drivers IEC electric motors, design V1 and flexible coupling.

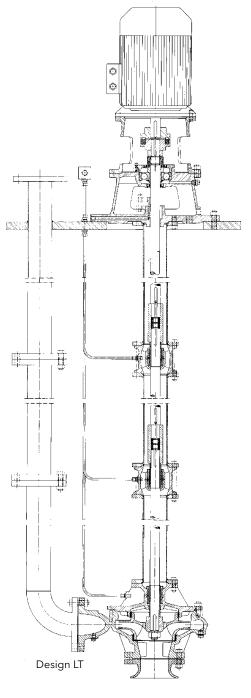


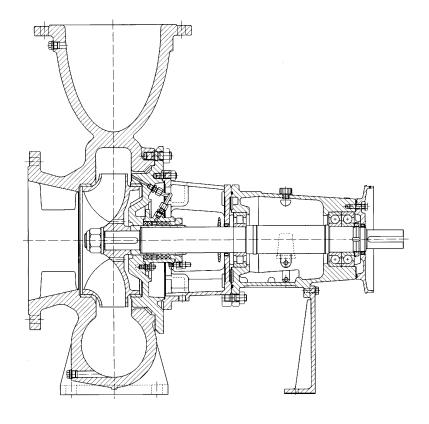


#### Design LT:

Vertical line shaft version. Bearing frame and motor above pit for dry installation. Pumpend flooded by the handled liquid. Radial friction bearing lubricated by handled liquid or with external clean water lubrication.

Installation length up to 10m.





#### Design features LS:

- O Horizontal single stage endsuction pump with closed impeller.
- o Process design, back pull out for easy and safe maintenance. Disassembly of impeller and bearing frame without dismantling of pump casing and motor possible (spacer type coupling required).
- Thrust bearing at drive side (pair of angular contact bearings) for high load capability in both directions, roller bearing at pump side.
- O Solid shaft dimension for low shaft deflection and heavy duty oil lubricated bearings for continuous operation.
- O Stainless steel version in dry shaft design, shaft and threads protected by closed impeller nut and shaft sleeve.
- O Distance between bearings bigger than impeller overhung.
- Shaft sealing stuffing box with internal or external flush or cooled stuffing box. Mechanical seals according to EN 12756 (DIN 24960), inner single mechanical seal, double mechanical seals or cartridge seals.

## Design LC casing foot mounted Design LCP with centerline casing feet

### **Technical Data**

#### Performance Range:

Capacity up to
 Head up to
 Speed up to
 2800m³/h (20250USgpm)
 100m (330feet)
 1750 rpm

#### Sizes:

- O DN 125 up to DN 400 (5" up to 24") discharge,
- $\circ$  Size DN 32 up to DN 150 (1 1/4" up to 6"), refer to design ICP

#### Temperature:

Design LC max. 180°C (350°F)
 Design LCP max. 210°C (410°F)

#### Casing pressure:

o max. 25bar (360psig)

#### Materials:





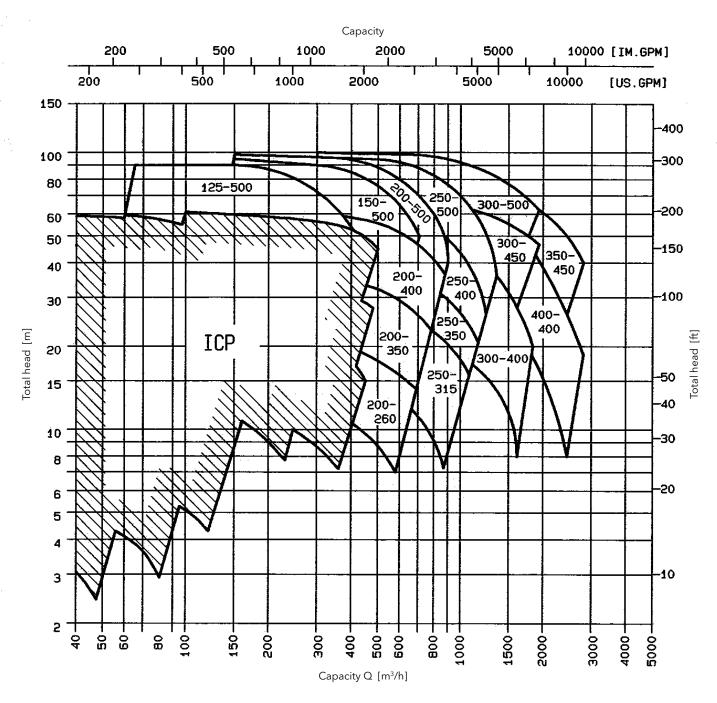
#### Handled liquids:

- Clean and slightly contaminated liquids (without bigger solids)
- Cold and hot water
- Condensate and deiomized water
- Oil brine and acid

#### Applications:

- o General industry, power stations, district heating
- Chemical industry
- o Sugar mills
- Pulp and paper mills

#### Performance Range 1450rpm, 950rpm, 750rpm

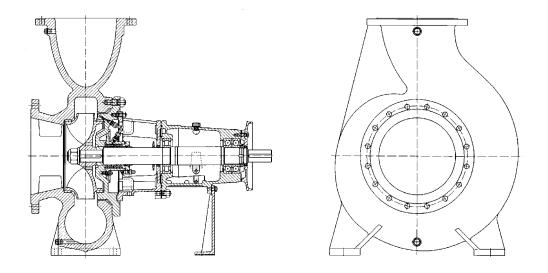


Design ICP refer to separate brochure



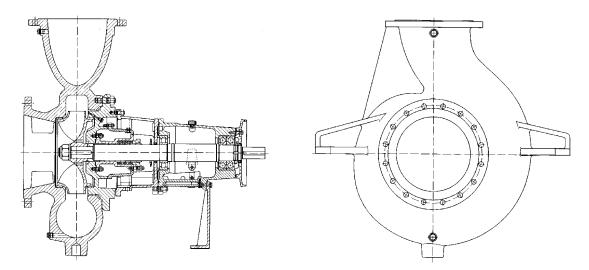
#### Design LC:

Foot mounted casing design for operating temperatures up to max. 180°C (350°F) / 25bar (360psig).



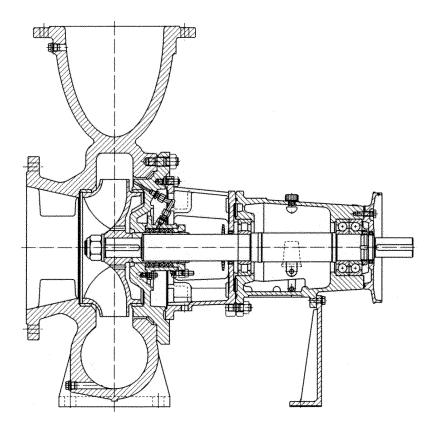
#### Design LCP:

Process design with centerline casing feet for operating temperatures up to max. 210°C (410°F) / 25bar (360psig).



Due to the centerline casing feet and the additional support feet a negative influence is avoided on the coupling alignment caused by thermal expansion of the casing at high operating temperatures.

At operating temperatures above 180°C (350° F) oil sump cooling of the bearing frames is required.

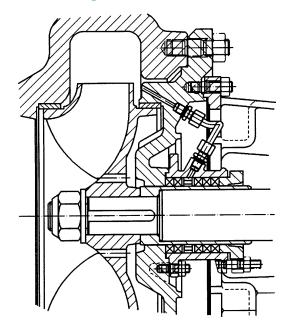


#### Design features LC, LCP:

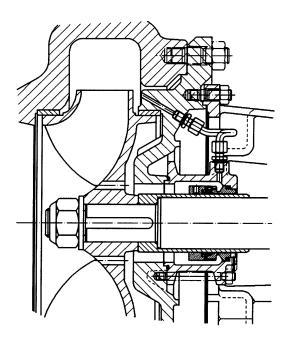
- O Horizontal single stage endsuction pump with closed impeller.
- O Design IC with foot mounted casing for operating temperatures up to  $180^{\circ}$ C ( $350^{\circ}$ F). Design LCP with centerline casing feet for operating temperatures up to  $210^{\circ}$ C ( $410^{\circ}$ F).
- O Process design, back pull out for easy and safe maintenance. Disassembly of impeller and bearing frame without dismantling of pump casing and motor possible (spacer type coupling required).
- O Thrust bearing at drive side (pair of angular contact bearings) for high load capability in both directions, roller bearing at pump side.
- o Solid shaft dimension for low shaft deflection and heavy duty oil lubricated bearings for continuous operation.
- O Stainless steel version in dry shaft design, shaft and threads protected by closed impeller nut and shaft sleeve.
- O Distance between bearings bigger than impeller overhung.
- O Shaft sealing stuffing box with internal or external flush or cooled stuffing box. Mechanical seals acc. to EN 12756 (DIN 24960), inner single mechanical seal, double mechanical seals or cartridge seals.

#### a **xylem** brand

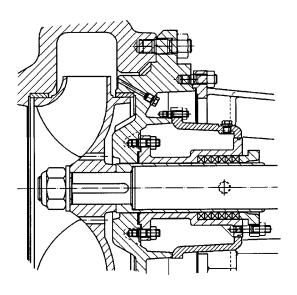
#### Shaft sealing:



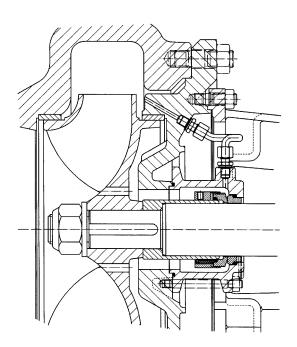
Design LS, LC, LCP Stuffing box optional with internal or external flush for temperatures up to 140°C (280°F)



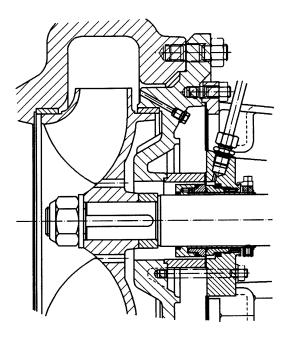
Design LS Single mechanical seal acc. to EN 12756 (DN 24960) unbalanced



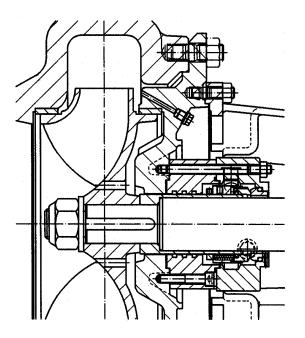
Design LS, LC, LCP Stuffing box with cooling jacket for temperatures up to 180°C (350°F)



Design LS, LC, LCP Single mechanical seal acc. to EN 12756 (DN 24960) balanced



Design LS, LC, LCP Cartridge seal, single mechanical seal (Optional with quench or double mechanical seal



Design LS, LC, LCP Single balanced mechanical seal in "dead end" configuration for hot water applications

ISO 9001 + 14001 certifications guarantee high quality standards and reliability of our products as well as environmentally friendly production process.



#### Xylem |'zīləm|

- 1) The tissue in plants that brings water upward from the roots;
- 2) a leading global water technology company.

We're 12,000 people unified in a common purpose: creating innovative solutions to meet our world's water needs. Developing new technologies that will improve the way water is used, conserved, and re-used in the future is central to our work. We move, treat, analyze, and return water to the environment, and we help people use water efficiently, in their homes, buildings, factories and farms. In more than 150 countries, we have strom, long-standing relationships with customers who know us for our powerful combination of leading product brands and applications expertise, backed by a legacy of innovation.

For more information on how Xylem can help you, go to xyleminc.com.



Xylem Water Solutions Austria GmbH A-2000 Stockerau Ernst Vogel-Straße 2 Tel +43-2266-604 Fax +43-2266-65 311 info.austria@xyleminc.com www.xylemaustria.com